

#### Superb Performance, Exceptional Value

Drawing from years of experience and industry leading technologies like Complex Conic waveguides, CA/CX loudspeakers are designed to meet the needs of today's Installed-AV professionals, with a broad range of systems to provide effective solutions for every sound reinforcement challenge at competitive price points.

The new C Series subwoofers incorporate the latest components to provide clean, natural sound and tight bass response. Direct radiating designs insure the most natural response and deepest bass without coloration or resonances. All while providing unrivaled value and the natural, transparent sound that Renkus-Heinz is known for.

And as with all Renkus-Heinz products, C Series loudspeakers are backed by Renkus-Heinz's renowned worldwide customer support.

## **Applications**

- The CX/CA112S is a 12" direct radiating subwoofer perfect for any application where, smooth, tight and accurate bass is required.
- Used singly, it's the perfect match for adding sub bass to six and eight inch loudspeakers and steerable arrays.
- In multiples, it becomes an impressive and powerful addition to any music system requiring a compact subwoofer system.
- The standard pole socket allows smaller loudspeakers to be easily mounted on it as a base in portable systems.

#### Appealing Design, Sizable Performance

The CX/CA112S was developed for applications needing a compact, high performance subwoofer in a versatile package—at an attractive price.

It features a 2.5" voice coil, cast frame, treated paper cone woofer. The high-efficiency 12" woofer produces a very strong, tight bass response and the large ports insure that no chuffing or fluttering noise ever mars the sound.

A 500 watt program power rating leads to a surprisingly high 127 dB peak output level from 40 Hz to 120 Hz; the CX/CA112S is a great match to nearly any system.

### **Designed In Flexibility**

Twelve M10 Universal Mounting Points make installation easy and clean. A 35 mm pole socket allows most six and eight inch full range loudspeakers to be used in portable applications with the sub as a support. Standard recessed handles make for easy portable use and are inconspicuous in installs.

Available externally powered or with four flavors of built-in amplification; RHAON II networking, monitoring and control, and Dante digital audio, the CX/CA112S brings new levels of versatility to compact loudspeakers.

# **CA/CX Series**

CX112S

**Non-Powered** 

**CA112S-A** 

Powered, Analog

**CA112S-RN** 

**RHAON Empowered** 

**CA112S-RD1** 

RHAON & Dante

**CA112S-RD** 

**RHAON & Dante Redundant** 

# Direct Radiating 12 in. Subwoofer



- Twelve-inch Woofer for Excellent Bass Response
  Strong performance to 40 Hz.
- Versatile

Recessed handles, pole adapter and UMH points are all standard.

Optimal Subwoofer Fidelity

Direct radiating design with large ports assures deep, powerful bass without coloration or port noise.

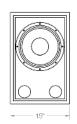
• Available SA625 Amplifier


SA625 amplifier offers high output, full protection limiting, analog, and optional AES & Dante inputs.

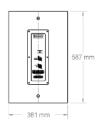
		CA/CX112S Specificat	ions	
	CX112S	CA112S-A	CA112S-RN	CA112S-RD1 & RD
Connectors:	2 x Speakon® NL4 Four-place terminal strip, all paralleled	2 x XLR-3, In & Loop-out	2 x XLR-3, In & Loop-out, Analog and AES 2 x RJ45, primary & secondary	
Sensitivity:	97 dB (1W/1m)	1.0 volt for rated output, analog		
Power Handling:	250 W AES @ 8 ohms,	See SA625 amplifier specs below		
Crossover Frequency:	100 Hz, 4th order Butterworth recom- mended	100 Hz, 4th order Butterworth		
Max. SPL:	127 dB (peak, half space)	124 dB (peak, half space)		
Weight:	52	bs./23.6 kg		
Frequency Response:	40 Hz to 120 Hz (+/- 3dB)			
Enclosure:	11 ply birch plywood			
Grille:	16 GA powder-coated, plated steel			
Transducers:	Woofer: SSL12-23			
Finish:	Black (RAL9010) paint			
Mounting:	12 x M10 UMH points 1 x 35 mm pole socket			
Dimensions:	15- <sup>1</sup> / <sub>8</sub> " w x 23- <sup>1</sup> / <sub>4</sub> " h x 17- <sup>3</sup> / <sub>8</sub> " d 445 mm w x 724 mm h x 432 mm d			
		SA625 Amplifier Specific	ations	
	SA625-A	SA625-RN	SA625-RD1 (Ultimo)	SA625-RD (Brooklyn II)
Audio Connections:	2 x XLR-3, In & Loop-out, Analog	2 x XLR-3, In & Loop-out, Analog and AES	2 x XLR-3, In & Loop-out, Analog and AES 1 x RJ45 Dante Ethernet	2 x XLR-3, In & Loop-out, Analog and AES 2 x RJ45 Dante Primary & Secondary Ethernet
Latency:	6.25 ms	6.25 ms	6.25 ms Analog & AES 6.25 ms + Dante transport latency	6.25 ms Analog & AES 6.25 ms + Dante transport latency
User DSP:	None	Eight fully parametric filters, high and low shelf, high and low pass filters, delay to 340 ms.		
Software:	None	RHAON II	RHAON II and Dante Controller	
Max. Input Level:	+22 dBu, Analog	+22 dBu, Analog, 0 dBFS digital	+22 dBu, Analog, 0 dBFS digital	+22 dBu, Analog, 0 dBFS digital
Network Connections:	None	2 x RJ45, Looping Ethernet/RHAON	2 x RJ45, DANTE/Looping Ethernet/ RHAON (Note: Dante and RHAON share a single Ethernet network.)	2 x RJ45 Dante Primary & Secondary Ethernet/RHAON (Note: Dante and RHAO share a single or redundant Ethernet network.)
Power Output:	LF= 500 watts, @ 8 ohms Multi-band peak and thermal limiting protects the driver.			
Mains Voltage:	100-240 volts, 50/60 Hz auto-switching			
Power Consumption:	Idle: 200 mW. 1/8 power: 120 W (onset of limiting) 1/3 power: 240 W (hard limiting)			
Power Connector:	Neutrik powerCON TRUE-1			
Temperature Limits	Max	.: 140° F/60° C, with no direct sun exposure; Mi	n · -22° F/-30° C· leave unit on to keen interior	warm below 32° F/0° C















= Aproximate Center of Gravity CX Dim A = 7-1/2 in, (191 mm) CA Dim A = 7-3/4 in, (197 mm)

